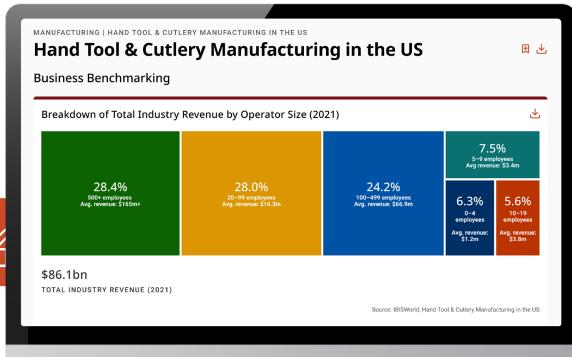


IBISWorld Segment Benchmarking

Identify a more like-forlike comparison across businesses of different sizes

Employee and revenue segment breakdowns help you understand the nuances of your client's operating environment





The benchmarks you want, the granularity you need.







Benchmark Against Similarly Sized Operators



More accurately compare your clients' performance and positioning in their operating environments, driving unique insights that accelerate time to outcomes.

- Benchmark a company by employee size and average revenue per business
- View key statistics and trends by employee segments including 0-4, 5−9, 10−19, 20−99, 100−499 and 500+ with revenue breakdowns for each segment
- Ompare your clients against their segment, all other industry segments and the industry more broadly





Granular Data & Insights You Need



- Revenue, employees, establishments, wages and other key statistics trends
- Multiple years' worth of historical data plus a 5-year forecast
- A breakdown of how much revenue each operator-size segment makes up of the total industry size

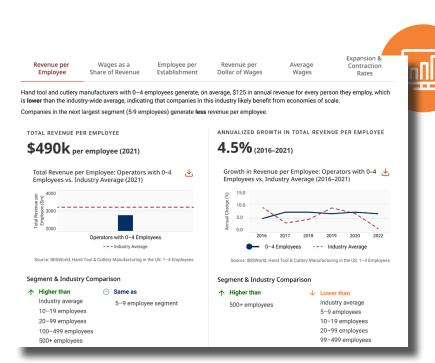


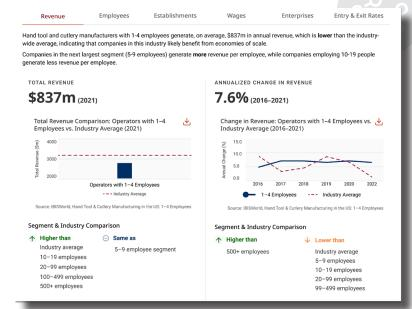
Strengths, weaknesses, opportunities, threats (SWOT) faced by each industry operator-size segment



Performance & Productivity Benchmarking

Performance benchmarking across the different operatorsize segments that breaks down a segment's performance in revenue, employees, establishments, wages, enterprises and entry & exit rates





Productivity benchmarking across the different industry operator-size segments that breaks down a segment's revenue per employee, wages as a share of revenue, employees per establishments, revenue per dollar of wages, average wages, expansion and contraction rates



Segment Benchmarking empowers you with the granular data and insights you need to create a more holistic picture of your client's positioning.









Contact your IBISWorld representative to learn more!